VOLUME-8, ISSUE-9, SEPTEMBER-2019 • PRINT ISSN No. 2277 - 8160 • DOI : 10.36106/gjrd

Original Research Paper

Computer Engineering

Provide Contraction of the second

BACK PROPAGATION WITH SVM CLASSIFIER FOR THE HEART DISEASE PREDICTION

Himani Rani

Dr. Gaurav Gupta

Assistant Professor Punjabi University, Patiala, Punjab, India

Punjabi University, Patiala, Punjab, India

Research Scholar

ABSTRACT The data mining is the technique to analyze the complex data. The prediction analysis is the technique which is applied to predict the data according to the input dataset. In the recent times, various techniques have been applied for the prediction analysis. In this work, the k-means clustering algorithm and SVM (support vector machine) classifier based prediction analysis technique is used for clustering and classification of the input data. In order to increase the accuracy of prediction analysis, the back propagation algorithm is proposed to be applied with the k-means clustering algorithm to cluster the data. The proposed algorithm performance is tested in the heart disease dataset which is taken from UCI repository. There are 76 attributes present within a database. However, a subset of 14 amongst them is required within all the published experiments. Specifically, machine learning researchers have used Cleveland database particularly at all times. The proposed work will also be compared with the existing scheme (using arithmetic mean) in terms of accuracy, fault detection rate and execution time.

KEYWORDS : Svm, Back Propagation, Prediction

Introduction

Data mining is defined as the process in which useful information is extracted from the raw data. In order to acquire essential knowledge it is essential to extract large amount of data. This process of extraction is also known as misnomer. Currently in every field, there is large amount of data is present and analyzing whole data is very difficult as well as it consumes a lot of time. This present data is in raw form that is of no use hence a proper data mining process is necessary to extract knowledge. The process of extracting raw material is characterized as mining [1]. For the analysis of the simple data there are various cheaper, simpler and more effective solutions are present. The main objective of using data mining is to discover important information that is available in distorted manner. With the help of databases, data mining tools can sweep and can identify previously hidden patterns. Data entry key errors are represented by the patterns discovery problems such as network system and fraudulent credit card transactions detection. Therefore the result must be presented in the way human can understand possible with the help of network supervisor and marketing manager domain expert. The predictive information can be extracted from various applications with the help of efficient data mining tools [2]. Nowadays satellite pictures, business transactions, text-reports, military intelligence and scientific data are the major source of information that needs to be handled. For decision-making no appropriate results are provided by the information retrieval. It is required to invent new methods in order to handle large amount of data that helps in making good decisions. In the raw data it is required to discover new patterns and important information is extracted in order to summarize all the data. In many applications a great success is provided by the data mining and various companies such as communication, financial, retail and marketing organizations are utilizing this technique in order to minimize their work pressure [3]. For the development of product and its promotion, retailers used data mining approach as by which they can build a record of every customer such as its purchase and reviews. An essential role is played by data mining process when it is impossible to enumerate all application. In the cluster analysis, image processing, market research, data analysis and pattern recognition are some major application of this technique. In the clustering technique, customer categorized group and purchasing patterns has been done in order to discover their customer's interest by the marketers [4]. It is also utilized in

biology as it derives the plant and animal taxonomies and also categorizes genes with similar functionality. In geology this technique is used to identify the similar houses and lands areas. Supervised and unsupervised learning are the two methodologies utilized by the data mining in order to predict the heart diseases [5]. For learning the parameters of the model, a training set is utilized in supervised learning while in case of unsupervised learning no training set is utilized, for example k-means clustering. Classification and prediction are the main objective of the data mining. Data process rate and unordered values or data are classified by the classification models while continuous value is predicted by the prediction models. The examples of classification models are the Decision trees and Neural Networks and example of prediction algorithm is Regression, Association Rules and Clustering. Classification models that can be used in the data mining for the prediction of heart disease are given Decision trees, neural networks, and Naive Bayes Classifier. In the classification of data mining, the decision tree approach is considered as the most powerful technique [6]. In this method all the models build in the form of tree structure. Datasets are breaks into small sets and help in the formulation of an associated decision tree. In the Neural network large number of elements is organized in different number of layers that are interconnected to each other. Through this approach, the adaptive non-linear data processing algorithms are applied that help in integrating all the multi-processing units. On the basis of the naturally adapting, self-organizing, characterization of these networks is done [7]. The simple probabilistic classifier that depends on Bayes theorem is known as Naive Bayes classifier which strong independence naïve assumption. This algorithm is also known as the independent feature model. Naive Bayes classifier based on the assumption that features of a particular class present is unrelated to the present feature of any other class. Naive Bayes classifiers are trained to work in supervised learning

Literature Review

BayuAdhi Tama, et.al (2016) presented in this paper a chronic disease that causes major causalities in the worldwide that is Diabetes. As per International Diabetes Federation (IDF) around the world estimated 285 million people are suffering from diabetes [8]. This range and data will increase in nearby future as there is no appropriate method till date that minimize the effects and prevent it completely. Type 2 diabetes (TTD) is the most common type of diabetes. The major issue was the detection of TTD as it was not easy to predict all the effects. Therefore, data mining was used as it provides the optimal results and help in knowledge discovery from data. In the data mining process, support vector machine (SVM) was utilized that acquire all the information extract all the data of patients from previous records. The early detection of TTD provides the support to take effective decision.

Yu-Xuan Wang, et.al, (2017) analyzed various applications that provide significance of the data mining and machine learning in different fields [9]. Research on the management de-signs of different components of the system is proposed as most of the work is done on the characteristics of the system that varies from time to time. The performance of the system with static or statically adaptive is optimized with the help of proposed method in order to design system. Author in this paper proposed a method to design operating system that use the support of data mining and machine learning. All the collected data from the system was analyzed when reply is obtained from a data miner. As per performed experiments, it is concluded that proposed method provides effective results.

ZhiqiangGe, et.al, (2017) presented a review on existing data mining and analytics applications by the author which is used in industry for various applications. For the data mining and analytics eight unsupervised and ten supervised learning algorithms were considered for the investigation purpose [10]. To the semi-supervised learning algorithms an application status was given in this paper. In the process of industry both the methods unsupervised and supervised machine learning is widely used for approximately 90%-95% of all applications. In the recent years, the semi-supervised machine learning has been introduced. Therefore, it is demonstrated that an essential role is played by the data mining and analytics in the process of industry as it leads to develop new machine learning technique.

P. Suresh Kumar, et.al (2017) proposed a model that overcome all the problems such as clustering and classifications from the existing system by applying data mining technique. This method is used to diagnose the type of diabetes and from the collected data a security level for every patient. There are various affects of this disease due to which most of the research is done in this area [11]. All the collected data of the 650 patient's was used in this paper for the investigation purpose and its affects are identified. In the classification model, this clustered dataset was used as input that is used for the classification process such as patient's risk levels of diabetes as mild, moderate and severe. In order to diagnose diabetes, performance analysis of different algorithms was done. On the basis of obtained result the performance of each classification algorithm is measured.

Han Wu, et.al (2018) proposed a novel model based on data mining techniques for predicting type 2 diabetes mellitus (T2DM). The main objective of this paper is to improve the accuracy of the prediction model and to more than one dataset model is made adaptive in nature. Proposed model comprised of two parts based on a series of preprocessing procedures [12]. These two parts are improved K-means algorithm and the logistic regression algorithm. In order to compare the results with other methods the Pima Indians Diabetes Dataset and the Waikato Environment was utilized for Knowledge Analysis toolkit. As per performed experiments, it is concluded that proposed model show netter accuracy as compared to other methods and also provide the sufficient dataset quality. In order to evaluate the performance of the model it is applied to other diabetes dataset, in which good performance is shown by both the methods.

JahinMajumdar, et.al, (2016) presented the most popular research areas in computer science that is data mining and

machine learning is utilized in order to provide essential data or information [13]. The SFS and SBS approaches are the optimal approaches and preferred as it use with forward selection. SVM techniques are used by the proposed heuristic model as it provides the accuracy and heavy in the computational functions. The accuracy level of SVM is measured with the help of dataset. In order to improve the data classification and pattern recognition in Data Mining mainly feature selection various existing approaches were focused and experimented. As per performed experiments, it is concluded that comparison between the existing techniques was done in order to find out the best method. The theoretical limitations of existing algorithms were overcome by proposed method.

Research Methodology

This research work is based on the prediction analysis of heart diseases. The prediction analysis is the technique in which future possibilities can predicted based on the current dataset. In this research work, technique of SVM is applied previously for the prediction analysis. One of the simplest algorithms amongst all the learning machine algorithms is the SVM algorithm. Since there are no assumptions made on the underlying data distribution, decision tree is known to be a non-parametric supervised learning algorithm. Here, on the basis of nearest training samples present within the feature space, the samples are classified. The feature vectors are stored along with the labels of training pictures within the training process. Towards the label of its k-nearest neighbors, the unlabelled question point is doled out during the classification process. Through majority share cote, on the basis of labels of its neighbors, the object is characterized. The object is classified essentially as the class of the object that is nearest to it in the event when k=1. k is known to be an odd integer in case when there are only two classes present. During the performance of multiclass categorization, there can be tie in case when k is an odd whole number.

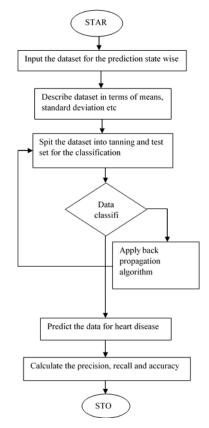


Fig 1: Proposed Methodology

114 ★ GJRA - GLOBAL JOURNAL FOR RESEARCH ANALYSIS

VOLUME-8, ISSUE-9, SEPTEMBER-2019 • PRINT ISSN No. 2277 - 8160 • DOI : 10.36106/gjra

Experimental Results

The proposed approach is implemented in Python and the results are analyzed by showing comparisons amongst proposed and existing approaches in terms of accuracy and execution time.

1. Accuracy: Accuracy is defined as the number of points correctly classified divided by total number of points multiplied by 100, as shown in eqn. 1.

Accuracy =

Number of points correctly classified Total Number of points

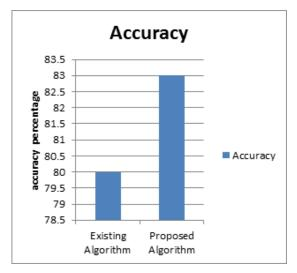


Fig 2: Accuracy Comparison

- As shown in figure 2, the accuracy comparison of existing and proposed algorithm is shown. The accuracy of proposed algorithm is high as compared to existing algorithm.
- Execution Time: Execution time is defined as difference of end time when algorithm stops performing and starts time when algorithm starts performing as shown in eqn. 2.

Execution time 0.6 0.5 0.4 0.3 0.2 0.1 0 Existing Proposed Algorithm Algorithm

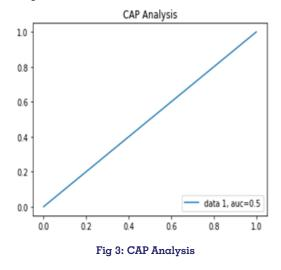
Execution time = End time of algorithm- start of the algorithm --2 $\,$

Fig 3: Execution Time

As shown in figure 3, the execution time of proposed and existing algorithm is shown. The execution time of proposed algorithm is less as compared to existing algorithm.

3. CAP Analysis: -A canonical analysis on the principal coordinates for any resemblance matrix, including a

permutation test. CAP takes into consideration the structure of the data. So, it is more likely to separate your different levels if there is no strong difference and is good to show the interaction between factors.



As shown in figure 3, the CAP analysis is shown in this figure. On the axis of this cure the training dataset is given as input and on the y-axis the test data is given as input. The blue line shows that CAP curve which represents accuracy of the classifier.

Conclusion

The relevant information is fetched from rough dataset using data mining technique. The similar and dissimilar data is clustered after calculating a similarity between input dataset. The SVM used to classify both similar and dissimilar data type in which central point is calculated by calculating an arithmetic mean of the dataset. The central point calculated Euclidian distance is used to calculate a similarity between different data points. According to the type of input dataset a clustered data is classified using SVM classifier scheme. In this research work back propagation algorithm is applied with SVM classifier to increase accuracy of prediction. The proposed algorithm performs well in terms of accuracy and execution time. In future proposed technique will be further improved to design hybrid classifier for the heart disease prediction.

References

- Yanhui Sun, Liying Fang and Pu Wang, Improved k-means clustering based on Efros distance for longitudinal data, 2016 Chinese Control and Decision Conference (CCDC), Vol. 11, issue 3, pp. 12-23, 2016.
- [2] Shunye Wang, Improved K-means clustering algorithm based on the optimized initial centroids, 2013 3rd International Conference on Computer Science and Network Technology (ICCSNT), Vol. 11, issue 3, pp. 12-23, 2013.
- [3] PhattharatSongthung and KunwadeeSripanidkulchai, Improving Type 2 Diabetes Mellitus Risk Prediction Using Classification, 2016 13th International Joint Conference on Computer Science and Software Engineering (JCSSE), Vol. 11, issue 3, pp. 12-23, 2016.
- [4] Jiawei Han, MichelineKamber, "Data Mining: Concepts and Techniques", vol. 3, pp. 1-31, 2000.
- [5] Ms. Tejaswini U. Mane, "Smart heart disease prediction system using Improved K-Means and ID3 on Big Data", 2017 International Conference on Data Management, Analytics and Innovation (ICDMAI), vol. 8, issue 11, pp. 123-148, 2017.
 [6] SellappanPalaniappan. RafiahAwana, "Intelligent Heart Disease
- [6] SellappanPalaniappan, RafiahAwang, "Intelligent Heart Disease Prediction System Using Data Mining Techniques", vol. 5, issue 1, pp. 13-28, 2008.
- [7] KanikaPahwa, Ravinder Kumar, "Prediction of Heart Disease Using Hybrid Technique For Selecting Features", 2017 4th IEEE Uttar Pradesh Section International Conference on Electrical, Computer and Electronics (UPCON), vol. 4, issue 5, pp. 23-48, 2017.
- [8] BayuAdhi Tama, 1 Afriyan Firdaus, 2 Rodiyatul FS, "Detection of Type 2 Diabetes Mellitus with Data Mining Approach Using Support Vector Machine", Vol. 11, issue 3, pp. 12-23, 2008.
- [9] Yu-Xuan Wang, QiHui Sun, Ting-Ying Chien, Po-Chun Huang, "Using Data Mining and Machine Learning Techniques for System Design Space Exploration and Automatized Optimization", Proceedings of the 2017 IEEE International Conference on Applied System Innovation, vol. 15, pp. 1079-

VOLUME-8, ISSUE-9, SEPTEMBER-2019 • PRINT ISSN No. 2277 - 8160 • DOI : 10.36106/gjra

1082, 2017.

_

- [10] ZhiqiangGe, Zhihuan Song, Steven X. Ding, Biao Huang, "Data Mining and Analytics in the Process Industry: The Role of Machine Learning", 2017 IEEE. Translations and content mining are permitted for academic research only, vol. 5, pp. 20590-20616, 2017.
- [11] P. Suresh Kumar and V. Umatejaswi, "Diagnosing Diabetes using Data Mining Techniques", International Journal of Scientific and Research Publications, Volume 7, Issue 6, June 2017.
 Han Wu, Shengqi Yang, Zhangqin Huang, Jian He, Xiaoyi Wang, "Type 2 diabetes mellitus prediction model based on data mining", ScienceDirect, New York 2010, 2
- Vol. 11, issue 3, pp. 12-23, 2018.
- [13] JahinMajumdar, Anwesha Mal, Shruti Gupta, "Heuristic Model to Improve Feature Selection Based on Machine Learning in Data Mining", 2016 6th International Conference - Cloud System and Big Data Engineering (Confluence), vol. 3, pp. 73-77, 2016.